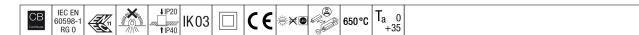
## **Omega Pro 2**



## 92914001 OP2 3800-840 HX HFIX E3D Q600




## Omega Pro 2

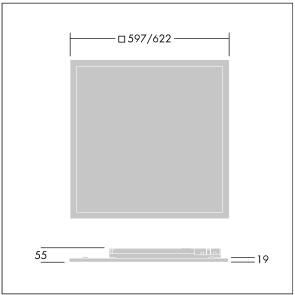
A recessed/surface/suspended, edge-lit LED luminaire. LED driver, DALI-2 dimmable with 3 hour, Self/DALI Addressable test, emergency lighting circuit. Class II electrical, IP40 IP20, Impact strength: IK03. Body: sheet steel, finished white (close to RAL9016). Diffuser: UVstabilised polycarbonate hexagonal comfort optic. Electrical connection via piano key terminals, loop-in/loopout possible. Complete with 4000K LED, Colour Rendering Index min.: 80

Dimensions: 597 x 597 x 55 mm Luminaire input power: 27.4 W Luminaire luminous flux: 3800 lm Luminaire efficacy: 139 lm/W

Weight: 5.57 kg



TLG OMP2 F QH PDB.jpg



TLG\_OMP2\_M\_Q.wmf

This product contains a light source of energy efficiency class D.

All values marked with an \* are rated values. Thorn uses tried and tested components from leading suppliers, however there may be isolated instances of technology-related failures of individual LEDs during the rated product lifetime. International standards set the tolerance in initial flux and connected load at ±10%. Unless stated otherwise, the values apply to an ambient temperature of 25°C.

## Omega Pro 2 92914001 OP2 3800-840 HX HFIX E3D Q600

